

AMI-Micro 200 Series

BET Surface Area and Pore Size Analyzer


INTRODUCTION

"Accurate, Accessible, Advanced Gas Sorption"

The **AMI-Micro 200 Series** is a high-precision physisorption instrument designed for the accurate determination of specific surface area and pore size distribution in a wide range of materials. The series is available in three distinct models—A, B, and C—each offering specialized capabilities to accommodate various analytical requirements (refer to the specification table for further details).

The Micro 200 B and C models can be equipped with high-sensitivity 10 torr or 1 torr pressure transducers (with an optional 0.1 torr configuration) and a turbo molecular pump achieving an ultimate pressure of 10⁻⁸ Pa, ensuring exceptional accuracy in the characterization of microporous structures. Furthermore, all analysis stations incorporate in-situ sample preparation, effectively minimizing contamination and enhancing measurement reliability.

Engineered for advanced materials research, the **AMI-Micro 200 Series** is particularly well-suited for the characterization of microporous materials, including metal-organic frameworks (MOFs), molecular sieves, catalysts, activated carbon, and other porous substances, providing precise and reproducible gas adsorption analysis.



Instrument Structural Layout of AMI-Micro 200 Series



FEATURES

Module Design for Minimal Dead Volume

The internal gas path design of the instrument adopts a unique integrated metal module design, which not only reduces the internal dead volume space but also lowers the system leakage rate.

Saturated Vapor Pressure Po

An independent P_0 pressure transducer is configured at 133 kPa for P_0 value testing, enabling real-time P/P_0 measurement for more accurate and reliable test data. Alternatively, an atmospheric pressure input method can be used to determine P_0 .



Independent analysis ports

With independent analysis ports, the system employs a unique vacuum control logic that allows each station to operate without disruption, even when using a single mechanical pump or pump group. This enables simultaneous, independent experiments, meeting diverse adsorbent testing needs while ensuring high efficiency.

High-Precision Micropore Distribution Analysis (Micro 200 B and C)

Utilizes advanced micropore models, including the Horvath-Kawazoe (HK) and Saito-Foley (SF) methods, to accurately determine pore size distribution. Ensures an aperture deviation of less than 0.02 nm, providing precise characterization of microporous materials in gas adsorption studies.

Thermal Stabilization

A core rod in the sample tube reduces dead volume and stabilizes the cold free space coefficient, while an iso-thermal jacket maintains a constant thermal profile along the tube.

Additionally, automatic helium correction ensures precise calibration for any powder or particulate material, minimizing temperature- related deviations during analysis.

Customizable Selection of Pressure Transducers

Depending on the model, the **AMI-Micro 200 Series** offers various quantities and types of pressure transducers. Among them, the Micro 200 C, equipped with a 1 Torr transducer (selectable 0.1 Torr), enables a partial pressure (P/Po) of up to 10^{-8} (N₂/77 K) in physical adsorption analysis.



Optimized Manifold Contamination Control

This system features a multi-channel, adjustable, and parallel vacuum design with segmented vacuum control. This setup effectively prevents samples from being drawn up into the analyzer therefore preventing manifold contamination.

Turbo Molecular Pump

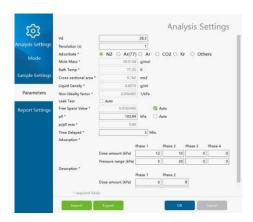
A Turbo Molecular pump is included on the Micro Micro 200C. Achieving ultimate pressures of 10^{-8} Pa, this system ensures a solid foundation for precise micropore analysis at ultra-low pressures.

Multiple Degassing Stations for Sample Preparation

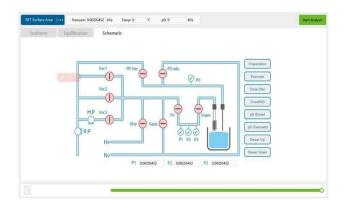
Equipped with two (2) integrated degassing ports and two (2) in-situ degassing ports. Each port offers independent temperature control from ambient to 400°C, ensuring precise sample preparation. Insitu degassing enhances microporous material analysis by providing superior efficiency over exsitu methods.

SOFTWARE

PAS Software is an intelligent solution for operation control, data acquisition, calculation, analysis, and report generation on the Windows platform. It communicates with the host via the LAN port and can remotely control multiple instruments simultaneously.



PAS Software adopts a unique intake control method, optimizing pressure in the adsorption and desorption processes through a six-stage setting, which improves testing efficiency



Changes in pressure and temperature inside the manifold can be directly observed in the test interface, providing convenience for sample testing and instrument maintenance. The current state of analyzer can be intuitively understood with the indicator light and event bar.



Each adsorption equilibrium process is dynamically displayed on the test interface. Adsorption characteristics of the sample can be easily understood.



A clear and concise report setting interface, including the following:

- Adsorption and desorption isotherms
- Single-/Multipoint BET surface area
- · Langmuir surface area
- STSA-surface area
- pore size distribution according to BJH
- t-plot
- Dubinin-Radushkevich
- Horvath-Kawazoe
- Saito-Foley



TYPICAL ANALYSIS RESULTS

• The specific surface area test results for iron ore powder are shown in the figure below. As a material with an inherently low specific surface area, the repeatability error in the measurements is only 0.0015 m²/g, demonstrating high testing precision.

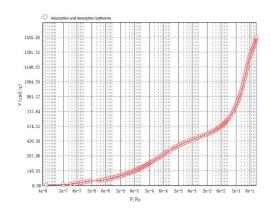
| ID | Pd | Pcd | P/Po | V | R | Time |
|-----------|-----------|-----------|----------|---------|----------|----------|
| 2 | 10. 57665 | 6. 49165 | 0.06368 | 0.05149 | 1.32095 | 16:39:04 |
| 3 | 14. 47043 | 10.49325 | 0.10300 | 0.05714 | 2.00944 | 16:40:34 |
| 4 | 20. 49214 | 15, 55271 | 0. 15266 | 0.06328 | 2.84716 | 16:42:08 |
| 5 | 26. 25142 | 20.97835 | 0.20608 | 0.06958 | 3.73044 | 16:43:45 |
| 6 | 31.09524 | 26. 11512 | 0.25661 | 0.07540 | 4.57787 | 16:45:24 |
| 7 | 36. 24625 | 31, 26206 | 0.30719 | 0.08122 | 5. 45905 | 16:47:06 |
| Slope | | Intercept | Vm | | С | Cc |
| 16. 90313 | | 0. 25562 | 0. 05828 | 67. | 12578 | 0. 99997 |

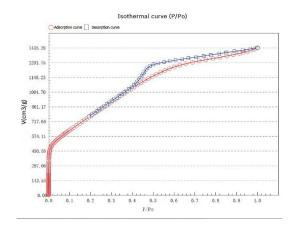
| Specific | | 1-9/-1 | . A 9541A |
|----------|------|--------|-----------|
| | | | |

| ID | Pd | Pcd | P/Po | V | R | Time |
|-----------|-----------|-----------|----------|---------|----------|----------|
| 2 | 11.12797 | 7.02669 | 0.06872 | 0.05193 | 1. 42099 | 14:21:24 |
| 3 | 15.08480 | 11.06897 | 0.10834 | 0.05767 | 2. 10708 | 14:22:55 |
| 4 | 21.71276 | 16.45800 | 0.16109 | 0.06420 | 2.99078 | 14:24:29 |
| 5 | 27. 29098 | 21.94468 | 0.21492 | 0.07083 | 3.86529 | 14:26:07 |
| 6 | 32.00053 | 27.05703 | 0.26512 | 0.07653 | 4.71376 | 14:27:46 |
| 7 | 37. 32853 | 32. 26907 | 0. 31619 | 0.08262 | 5. 59644 | 14:29:28 |
| | Slope | Intercept | Vm | | С | Сс |
| 16, 78425 | | 0. 27576 | 0. 05862 | 61. | 86487 | 0. 99996 |

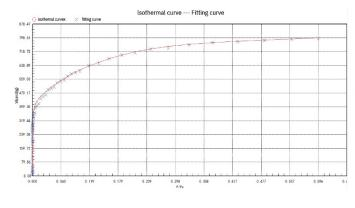
Specific surface area (m2/g): 0.25557

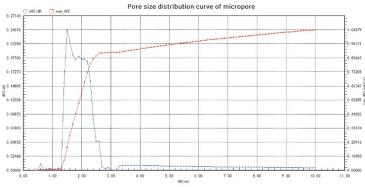
• Adsorption and Desorption Isotherms of typical macro/mesoporous materials - silica





• Analysis of pore size distribution of activated carbon materials by NLDFT.







SPECIFICATIONS

| Model | | Micro 200 | | | | | |
|--|--------|---|--|--|--|--|--|
| Specific Model | | 200A | 200B | 200C | | | |
| Analysis Ports | | 2 | 2 | 2 | | | |
| P ₀ Transducer | | 2 | 2 | 2 | | | |
| Analysis Pressure Transducer | | 2 | 4 | 6 | | | |
| | Port 1 | 1000 torr | 1000 torr, 10 torr | 1000 torr, 10 torr, 1(0.1) torr | | | |
| Pressure Transducers Configuration | Port 2 | 1000 torr | 1000 torr; 1000 torr, 10 torr (Optional) | 1000 torr, 10 torr, 1(0.1) torr | | | |
| Pressure Transduce Accuracy and Resolution | | Accuracy: 0.05% F.S., Resolution: 0.0005% F.S. | 1000 torr - Accuracy: 0.05% F.S., Resolution: 0.0005% F.S. 10 torr/ 1 torr -Accuracy: 0.2% RDG, Resolution: 0.003% F.S. 0.1 torr -Accuracy: 0.5% RDG, Resolution: 0.003% F.S. | | | | |
| Pump | | 2 mechanical pumps (ultimate vacuum 10 ⁻¹ Pa; minimal 7.5 x 10 ⁻⁴ torr): 1 analysis, 1 degas | 2 mechanical pumps (ultimate vacuum 10 ⁻¹ Pa; minimal 7.5 x 10 ⁻⁴ torr): 1 analysis, 1 degas 1 turbo molecular pump (ultimate vacuum 10 ⁻⁸ Pa; minimal 7.5 × 10 ⁻¹¹ torr) | | | | |
| P/P₀ Range | | 10-4 - 0.998 | 10 ⁻⁶ - 0.998 | 10 ⁻⁸ - 0.998 | | | |
| Specific Surface Area | | ≥ 0.01 m²/g, test repeatability: RSD ≤ ±1.0% | N_2 : 0.01 m ² /g to upper limit; Kr: 0.0005 m ² /g to upper limit. Test repeatability: RSD \leq ±1.0% | | | | |
| Pore Size Range | | .35*-500 nm, test repeatability: ≤ ±0.02 nm (*Achieved with CO2) | .35*-500 nm, test repeatability: ≤ ±0.02 nm (*Achieved with CO2) .7 -500 nm, test repeatability: ≤ ±0.02 nm, N ₂ Adsorption | 0.35-500 nm, test repeatability: ≤ ±0.02 nm | | | |
| Pore Volume | | ≥ 0.0001 cm ³ /g | | | | | |
| Degassing Ports | | 2 in-situ; 2 ex-situ; | | | | | |
| Adsorbates | | N ₂ , CO ₂ , Ar, H ₂ , O ₂ , CO, CH ₄ , etc. | N ₂ , CO ₂ , Ar, Kr, H ₂ , O ₂ , CO, CH ₄ , etc. | | | | |
| Cold Trap | | 2 | | | | | |
| Dimensions and Weight | | L 36.0 in (915 mm) × W 22.4 in (570 mm) × H 36.0 in (915 mm), 261.8 lbs (119 kg) | | | | | |
| Power Requirements | | 110V or 200-240 VAC, 50/60 Hz, maximum power 300 W | | | | | |

ABOUT US

Advanced Measurement Instruments (AMI), consisting of Altamira Instruments, Rubolab, ISI, and JWGB, offers a comprehensive portfolio of solutions for all your material characterization needs. As a global and diversified company, we have many years of professional experience, and our mission is to empower scientists and researchers around the world in the field of materials science by providing cutting-edge analytical instruments. We are committed to providing high-quality, user-friendly, cost-effective products and services to ensure that customers get the best solutions in research and industrial applications.



MISSION

At AMI, our mission is to advance the world of materials characterization by providing cutting-edge analytical instruments that empower customers in commercial and research fields.

